



BROKER'S COMMENTS

The Taswell 49 was built in two versions. This is the All Season version with the full deck saloon. Where many yacht claim to be a deck saloon yacht, they are often not. Fitting just bigger windows does not make a deck saloon. Ta Shing has been building boats since the late 1970s and is considered to be one of the higher-quality boat builders in the world. The Taswell is also both fast and seaworthy. Taswells are fantastic offshore boats and can be found cruising all over the world.

Marc Weijenberg

SPECIFICATIONS

Dimensions	14.88 x 4.57 x 1.78 (m)	Builder	Ta Shing	
Built	1991	Cabins	3	
Material	GRP	Berths	7	
Engine(s)	1 x Yanmar 4LH-TE diesel	Hp/Kw	110.00 (hp), 80.85 (kw)	
Asking price	sold (VAT)	Lying	elsewhere / Not at sales office	

CONTACT

Sales office	De Valk Sint Annaland B.V.	Telephone	+31 (0)166 601 000
Address	Koelhuisweg 4	E-mail	sintannaland@devalk.nl
	4697 RM Sint Annaland		
	NL		

DISCLAIMER

These particulars are given in good faith as supplied but cannot be guaranteed.

GENERAL

Model	TASWELL 49 AS DECK SALON
Туре	sailing yacht
LOA (m)	14,88
Beam (m)	4,57
Draft (m)	1,78
Air draft (m)	21,50
Headroom (m)	2,00
Year built	1991
Builder	Ta Shing
Country	Taiwan
Designer	Bill Dixon
Displacement (t)	14,5
Ballast (tonnes)	lead 5,9
Hull material	GRP
Hull colour	blue
Hull shape	round-bilged
Keel type	bulb keel Scheel design
Superstructure material	GRP
Rubbing strake	wood
Deck material	GRP
Deck finish	teak
Superstructure deck finish	anti-slip moulded in
Cockpit deck finish	teak
Dorades	2 x
Window frame	stainless steel
Deckhatch	yes
Portholes	stainless steel
Fuel tank (litre)	steel 2 x 500
Freshwater tank (litre)	stainless steel 2 x 400
Blackwater tank (litre)	stainless steel 1 x 100



Blackwater tank extraction	deck extraction + pump
Wheel steering	cable steering Edson
Inside helm position	via Autohelm joystick
Emergency tiller	yes
More info on paintwork	painted 2013 2 pack paint
Extra info	Black watertank connected to front pump toilet Stainless steel rudderstock Teak decks refurbished 2013-2015

ACCOMMODATION

Cabins	3
Berths	7
Interior	teak
Floor	teak and holly
Pilot house/deck saloon	with U shaped dinette
Headroom saloon (m)	2,00
Heating	central heating Webasto (2015)
Chart table	yes
Dinette	small dinette below
Galley	yes
Countertop	plastic
Sink	stainless steel 2 x
Cooker	Froce 10
Oven	Froce 10
Microwave	Samsung
Fridge	2 x Grunert
Hot water system	220V + engine
Water pressure system	electrical
Manual and/or foot pump	2 x footpump
Owners cabin	double bed Aft / achter / hinten
Bed length (m)	2,00 x 1,60
Wardrobe	hanging/drawers/shelves

Bathroom	en suite I
Toilet	en suite
Toilet system	manual
Wash basin	in the bathroom
Shower	en suite
Guest cabin 1	double bed Forward / voor / vorne
Bed length (m)	2,00 x 1,60
Wardrobe	drawers
Bathroom	shared II
Toilet	shared
Toilet system	manual
Wash basin	in the bathroom
Shower	shared
Guest cabin 2	bunk bed Forward / voor / vorne
Bed length (m)	2,00 x 0,65
Wardrobe	hanging and drawers
Extra info	Heating system not yet nstalled Vinyl liner (upper and wall) is loose in some areas Abudance of stowage space throughout

MACHINERY

No of engines	1
Make	Yanmar
Туре	4LH-TE
HP	110,00
kW	80,85
Fuel	diesel
Year installed	1991
Maximum speed (kn)	8
Cruising speed (kn)	7
Consumption (I/hr)	5
Engine hours	1650

shaft

3

water yes yes

bowden cable

watercooled

feathering Gori

stainless steel

12/24/220v

2 x Newmar with cable

4 x 120amp (2011)

gearbox overhaul 2015

4 x 6v

wet exhaust EMI MDS-103 6kW

hydraulic

freshwater heat exchanger

electric Rheinstrohm 24v

Engine cooling system
Drive
Engine controls
Gearbox
Bowthruster
Exhaust
Propeller type
Propeller blades
Propeller shaft material
Shaft lubrication
Manual bilge pump
Electric bilge pump
Electrical installation
Generator
Start battery
Service battery
Battery charger
Shorepower
Extra info

NAVIGATION

Compass	Sestrel Major
Electric compass	via autopilot
Depth sounder	VDO Logic
Log	VDO Logic
Windset	VDO Logic (defect)
Repeater	VDO Logic
VHF	Sailor RT2048
Autopilot	with Joystick inside Autohelm ST7000
Rudder angle indicator	via autopilot
Radar	Raytheon R20XX



1 x

Plotter	
Electronis	chart(s)

EQUIPMENT

Sprayhood	yes
Sun awning	yes
Winter cover	yes
Cockpit table	yes
Bathing platform	yes
Boarding ladder	stainless steel
Deck shower	hot + cold
Anchor	CQR Plough
Windlass	electrical Maxwell
Capstan	Maxwell
Sea railing	stainless steel
Grab rail (superstructure)	stainless steel
Railing side opening gates	yes
Pushpit	yes
Pulpit	yes
Radar reflector	yes
Fenders	yes
Mooring lines	yes
Radio-cd player	yes

RIGGING

Rigging sloop	o-cutter
Standing rigging wire	
Brand mast Selde	én
Material mast alum	inium
Spreaders 2 x	
Keel stepped mast yes	

in cockpit Raymarine RC435i

Mainsail	furling main 45m2 Wittevrongel (2001)
Stoway mast	yes
Genoa	furling 54m2 Wittevrongel (2001)
Genoa furler	Furlex
Cutter furler	Furlex
Booster	with squeezer (1993)
Staysail	furling 21m2 Wittevrongel (2001)
Reefing System	main in-mast furling
Boomvang	mechanical Seldén Rodkicker
Genoa sheetwinches	2 x Lewmar 56CST
Halyard winches	2 x Lewmar 43CST
Reefing winch	1 x Lewmar 40CST
Spi-pole	yes
Extra info	Sails have not been used much.







































































































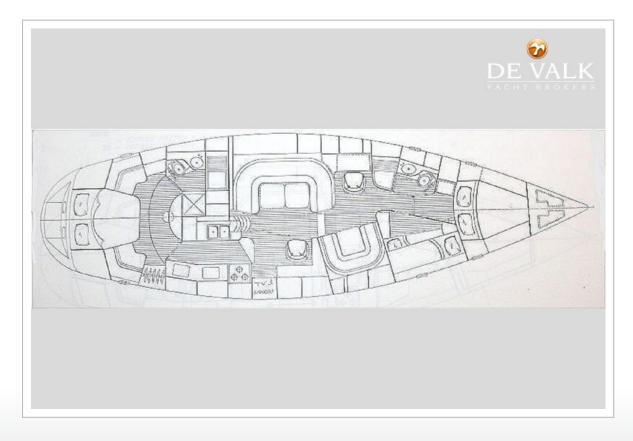
























 $\mathbf{\hat{o}}$



