



DE VALK
YACHT BROKERS



HANSE 342



DE VALK
YACHT BROKERS

BROKERAGE | CHARTER | BERTHS | FINANCE | INSURANCE | YACHT MANAGEMENT

BROKER'S COMMENTS

Nice, almost new sailing yacht from the well known Hanse Yard in Germany. The Hanse 342 is an innovative design. The modern interior offers lots of space below decks with two full size cabins and ample seating in saloon. Shiny woodwork with enough storage space throughout. Her deck layout with self-tacking jib and wheel steering makes her very easy to handle. Used as a daysailer.

Henk Sijbranda

SPECIFICATIONS

Dimensions	10.35 x 3.40 x 1.85 (m)	Builder	Hanse, Greifswald
Built	2007	Cabins	2
Material	GRP	Berths	4
Engine(s)	1 x Yanmar 3YM20 C diesel	Hp/Kw	21.00 (hp), 15.44 (kw)
Asking price	sold (VAT)	Lying	contact Hindeloopen

CONTACT

Sales office	De Valk Hindeloopen B.V.	Telephone	+31 514 52 40 00
Address	Oosterstrand 1 8713 JS Hindeloopen NL	E-mail	hindeloopen@devalk.nl

DISCLAIMER

These particulars are given in good faith as supplied but cannot be guaranteed.



GENERAL

Model	HANSE 342
Type	sailing yacht
LOA (m)	10,35
LWL (m)	9,20
Beam (m)	3,40
Draft (m)	1,85
Air draft (m)	16,05
Year built	2007
Builder	Hanse, Greifswald
Country	Germany
Designer	Judel /Vrolijk & Co + HanseYachts
Displacement (t)	5,4
Ballast (tonnes)	cast iron 1,6
CE norm	A
Hull material	GRP
Hull colour	off-white
Hull shape	round-bilged
Keel type	bulb keel
Superstructure material	GRP
Rubbing strake	stainless steel
Deck material	GRP
Deck finish	teak
Superstructure deck finish	anti-slip moulded in
Cockpit deck finish	teak
Antifouling (year)	2015
Window frame	aluminium
Window material	tempered glass
Deckhatch	2x
Fuel tank (litre)	stainless steel 80
Level indicator (fuel tank)	yes



Freshwater tank (litre)	polyethylene 150
Level indicator (freshwater)	yes
Blackwater tank (litre)	stainless steel 35
Blackwater tank extraction	deck extraction
Wheel steering	mechanical
Emergency tiller	yes
Extra info	delivered in 2008

ACCOMMODATION

Cabins	2
Berths	4
Interior	mahogany
Layout	Classic
Floor	woodprint
Open cockpit	yes
Saloon	yes
Headroom saloon (m)	1,90
Chart table	yes
Aft Cabin	yes
Galley	yes
Countertop	plastic
Sink	stainless steel
Cooker	calor gas
Oven	yes
Fridge	yes
Hot water system	220V + engine
Water pressure system	electrical
Owners cabin	v-bed
Bed length (m)	2
Wardrobe	hanging
Guest cabin 1	double bed



Bed length (m)	2
Wardrobe	hanging
Bathroom	shared
Toilet	shared
Toilet system	manual
Wash basin	in the bathroom
Shower	shared

MACHINERY

No of engines	1
Make	Yanmar
Type	3YM20 C
HP	21,00
kW	15,44
Fuel	diesel
Year installed	2007
Maximum speed (kn)	6
Cruising speed (kn)	5
Engine hours	560
Engine cooling system	freshwater heat exchanger
Drive	sail-drive
Engine controls	mechanical
Exhaust	watercooled
Propeller type	folding
Manual bilge pump	yes
Electric bilge pump	yes
Start battery	yes
Service battery	yes
Battery charger/inverter	yes
Shorepower	with cable



NAVIGATION

Compass	Plastimo
Depth sounder	Simrad IS12 Combi
Log	Simrad IS12 Combi
Windset	Simrad IS12
Autopilot	Raymarine ST6002

EQUIPMENT

Sprayhood	yes
Sprayhood with grab rail	yes
Cockpit cover	yes
Bathing platform	yes
Boarding ladder	stainless steel
Transom door	yes
Deck shower	yes
Anchor	Delta
Anchor chain	yes
Sea railing	stainless steel
Grab rail (superstructure)	teak
Pushpit	yes
Pulpit	yes
Lifejackets	yes
Lifebuoy	yes
Safety lines on deck	yes
Fenders	yes
Mooring lines	yes
Spare parts	yes
Fire extinguisher	yes

RIGGING



Rigging	fractional
Standing rigging	wire
Brand mast	Seldén
Material mast	aluminium
Spreaders	2x
Mainsail	yes
Mainsail cover	yes
Fully battened mainsail	yes
High aspect	yes
Genoa furler	Jib
Genoa cover	Jib
Self tacking jib installation	yes
Reefing System	quick-one-line-reefing
Backstay adjuster	tackle
Boomvang	gasspring
Genoa sheetwinches	2x Lewmar 40
Halyard winches	2x Lewmar 40
Winchcovers	2x



HANSE 342



HANSE 342




HANSE 342



HANSE 342




HANSE 342




HANSE 342



HANSE 342




HANSE 342



HANSE 342



HANSE 342





HANSE 342

